Features LED DRIVER

- 60W Class II AC-DC LED Power Supply
- Dual Mode CV or CC Output
- **Power Factor Corrected**
- Universal Input Voltage Range
- User Adjustable Current Limit (/OF)
- Thermal Feedback Dimming (/TOF)
- Waterproof Enclosure (/IP67)
- cUL/UL8750 Certified, CE Marked
- High Efficiency
- Long 5 Year Warranty

Selection Guide

Part Number	Output Voltage Range (min - max)	Output Current Range (min - max)	Preset Current Limit	Efficiency (230VAC) Typ.	
RACD60-4200/0F*	11 - 13.5V	3570 - 4200mA	4.2A	85%	40-60W
RACD60-xxxx/IP67	11 - 13.5V	(xxxx = 3370-4200)	XXXX		
RACD60-2400/0F*	17 - 24V	2150 - 2500mA	2.4A	87%	30-60W
RACD60-xxxx/IP67	17 - 24V	(xxxx = 2150-2500)	XXXX		
RACD60-2100/0F*	21 - 28V	1400 - 2140mA	2.1A	89%	30-60W
RACD60-1400/0F	21 - 28V	1400 - 2140mA	1.4A		
RACD60-xxxx/IP67	21 - 28V	(xxxx = 1400-2140)	XXXX		
RACD60-1050/0F*	38 - 54V	700 - 1100mA	1.0A	89%	27-60W
RACD60-700/0F	38 - 54V	700 - 1100mA	0.7A		
RACD60-xxxx/IP67	38 - 54V	(xxxx = 700 - 1100)	XXXX		

Standard is /OF open frame version (output current limit adjustable with on-board trimmer)

Specifications (typical at 25°C and after warm up time unless otherwise specified)

Input Voltage Range	All Versions	90-264VAC
Rated Power		60 Watts max.
Input Frequency Range	All Versions	50/60 Hz
Power Factor Correction	Full Load, 115VAC/230VAC	> 0.9
Input Current (full load)	115VAC/230VAC	0.8A / 0.4A max.
Inrush Current (cold start)	115VAC/230VAC	25A / 50A max.
Leakage Current	230VAC/63Hz	<0.7mA max.
Input Fuse	Built-in	3.15A Slow Blow
Output Current Accuracy	Full load	±5%
Output Current Adjust	Preset Potentiometer (/OF)	75% to 100% approx.
	External Voltage (/TOF)	
Line Voltage Regulation	LL to HL at Full Load	±4% typ.
Load Voltage Regulation	60% to 100% Load	±5% typ.
Minimum Load Current		see table
Output Ripple and Noise	20MHz limited,with 0.1μF + 47μF	5Vp-p max.
Operating Frequency	All Versions	65kHz typ.
Efficiency at Full Load		see table
Isolation Voltage (60Hz RMS)	input to output (/OF, /TOF Version)	3.75kVAC / 1 minute
	input to output (/IP67 Version)	4kVAC / 1 minute
	input to filter ground	1880VAC / 1 minute
	output to filter ground	500VAC / 1 minute
Temperature Coefficient	All Versions	±0.02%/°C typ.
Overload Protection	All Versions	105% typ.
Short Circuit Protection	Continuous, Hiccup, Automatic Restart	

LIGHTLINE AC/DC-Converter with 5 year Warranty



60 Watt PFC Single Output





UL 8750 Certified cUL 8750 Certified EN 61347 Certified



Description

The RACD60 is a compact universal input voltage 60W constant voltage/constant current power module suitable for driving high power LEDs. The LED driver has a dual mode of operation:-CV mode: at loads below the preset current limit, the RACD60 behaves as a fixed voltage source. CC mode: at loads above the preset current limit, the RACD60 behaves as a fixed current source. Thus the same power supply can be used with both CV and CC LED modules.

The RACD60 series have a universal input voltage range with active power factor correction and are fully protected against output short circuit, overload and over-temperature.

Two versions are available: a low cost open frame with user-adjustable current limit and a sealed IP67 potted version with fixed output currents for outdoor and high humidity applications.

Please Read Application Notes

^{*} use suffix /TOF for open frame version with thermal feedback (output current limit adjustable with ext. voltage) Suffix /IP67 is for waterproof potted version (non-adjustable - preset output currents only)

27

LIGHTLINE

AC/DC-Converter

Specifications cont. (typical at 25°C and after warm up time unless otherwise specified)

Open Circuit Output Voltage)	4200mA	19VDC
(Zener Diode Clamp)		2400mA	25VDC
Typical Values		2100mA	29VDC
		1050mA	55VDC
Operating Temperature Ran	ge	free air convection, with derating	-30°C to +70°C
Storage Temperature Range	;		-40°C to +85°C
Humidity		non-condensing	95% RH max.
Environmental Protection		Open Frame (/OF, /TOF)	Indoor Use Only, IP00
		Potted Version (/IP67)	IP67
PCB Material		Plastic Resin with Fibreglass (UL94V-0)	
Weight		Open Frame (/OF, /TOF)	165g
		Potted Version (/IP67)	200g
Packing Quantity			1pc
EMC EN 55015, EN61347-1, EN61347-2-13			47-1, EN61347-2-13
Harmonics Designed to meet EN 61000-3-2 (Class C, Full load) and EN 61000-3-3			
MTBF		(using MIL-HDBK-217F, 25°C)	583 x 10 ³ hours
Certifications		LED Lighting Safety	UL8750
		LED Lighting Safety (Canada)	cUL8750
		CE LVD Directive	EN61347
Input/Output Connections	/OF	Pin Header (suitable matching connec	tor JST VHR or similar)
	/IP67	30	00mm Cable ± 20mm

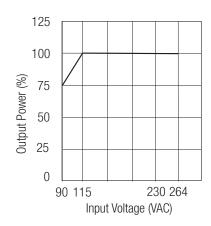
RACD60

This may damage the LED or reduce its life.

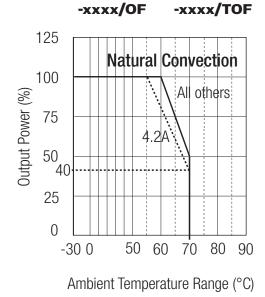
RACD60

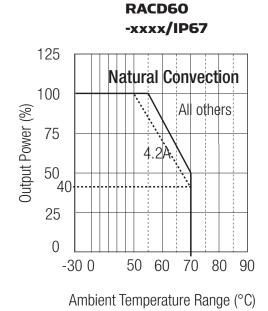
RACD60 Series

Input Voltage Derating (Ta=25°C)



Derating Graphs





 $[\]ensuremath{^{\star}}$ Do not connect or disconnect the LED load while the converter is on.

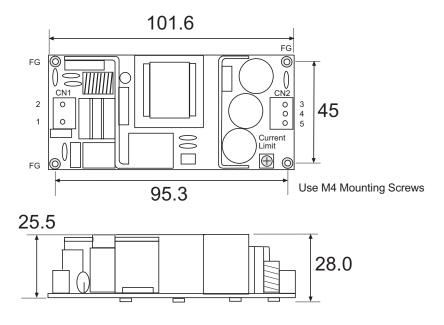


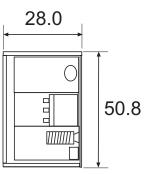
RACD60 Series

Package Style and Pinning

RACD60-xxxx/OF and RACD60-xxxx/TOF





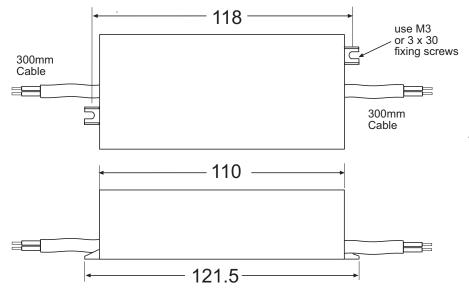


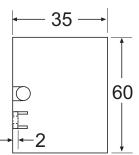
Pin Connections – Single Output		
/0F	/T0F	
VAC in (L)	VAC in (L)	
VAC in (N)	VAC in (N)	
NC	Thermal feedback	
+VDC Out	+VDC Out	
-VDC Out	Com	
	/OF VAC in (L) VAC in (N) NC +VDC Out	

Filter Ground connection via mounting holes Dimension Tolerance ± 0.25 mm

Package Style and Pinning

RACD60-xxxx/IP67





Pin Connections - Single Output

Wire	Function	
Brown	VAC in (L)	
Blue	VAC in (N)	
Green/Yellow	FG	
Red	+VDC Out	
Black	-VDC Out	
Dimoneion Tole	oranco + 0.25 mm	

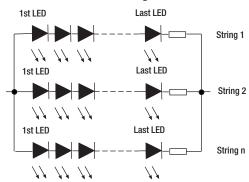
Dimension Tolerance ± 0.25 mm



RACD60 Series

Application Information

LEDs are typically wired in series to make a string of LEDs and then the strings can be wired in parallel to generate enough light. If only two or three strings are wired in parallel then it is recommended to add resistors (e.g. 0.5R) to each string to help balance out the LED currents in each string. All strings must share a common heatsink for better current matching.



A typical 1W high brightness white LED has a forward voltage of around 3.3V at its operating temperature and draws 350mA. Thus each LED actually draws about 1.15W. Similarly, 3W white LEDs have usually the same forward voltage but can be run at 700mA or more. Using the LED datasheet specification, the optimum LED arrangement and the best driver for each application can be worked out.

The tables below show some examples. Other LED combinations may have different forward voltages at their recommended operating currents.

1W LEDS	LED Arrangement	AC/DC Driver
24	2 Strings of 12	RACD60-700
26	2 Strings of 13	RACD60-700
28	4 Strings of 7	RACD60-1400
30	3 Strings of 10	RACD60-1050
33	3 Strings of 11	RACD60-1050
35	5 Strings of 7	RACD60-2100
35	7 Strings of 5	RACD60-2400
36	3 Strings of 12	RACD60-1050
39	3 Strings of 13	RACD60-1050
42	3 Strings of 14	RACD60-1050
42	7 Strings of 6	RACD60-2400
42	14 Strings of 3	RACD60-4200
45	3 Strings of 15	RACD60-1050

3W LEDS	LED Arrangement	AC/DC Driver
12	12 in series	RACD60-700
14	2 Strings of 7	RACD60-1400
18	3 Strings of 6	RACD60-2100
18	6 Strings of 3	RACD60-4200

High Power LEDs	LED Arrangement	AC/DC Driver
Cree MX-6	11 in series	RACD60-1050
Cree XP-G	3 in parallel	RACD60-2100
Lumiled Rebel	13 in series	RACD60-700
Lumiled Star	3 strings of 4	RACD60-2100
Bridgelux ES	3 in series	RACD60-1050
Heleion	Single Module	RACD60-1400

Thermal Feedback Application Example

SIMPLE THERMAL FEEDBACK DIMMING CIRCUIT

