Features

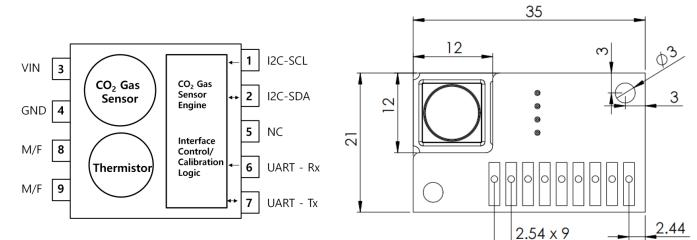
- Electrochemical type CO₂ gas sensor
- High reliability performance
- Long life time, 10 years
- Fast response time
- Compatible with I2C, UART, AVO
- Super compact size module
- Auto calibration
- Low power consumption
- Maintenance free
- Suitable to indoor environment.
- 9 Pin module

Applications

Indoor air quality maintenance system

EXSEN EXSEN Inc.

- Home net room panel
- Air conditioner
- Air cleaner
- Diffuser
- Climate control system
- Total heat exchanger
- IOT based indoor watching system
 - Security
 - Home automation
 - Set-top box
 - Lighting
 - Dash-Cam



CO₂ sensor overview

#502, HBCC, 75, Techno-1-ro, Yuseong-gu, Dajeon, 34014, Korea T: 042-671-0113, F.042-367-8008

www.exsen.co.kr

@2015, EXSEN Inc. All rights reserved

Mar. 2019



Sensor & electrical performance specification ($T_a = 25^{\circ}C$)

Ра	rameters	Condition	Symbol	Min	Тур	Max	Unit
Gas	Target gas	-	T_{Gas}	CO ₂			-
Data	Sensor type	-	EC	Electrochemical			
	Detection range	-	DD _R		400-6,200		ppm
	Resolution	-	D _R		1		ppm
	Accuracy	-	D _A	-40 ppm -3% of reading	After Starting 15 min ¹⁾²⁾	+40 ppm +3% of reading	
		-	D _{A3}	-70 ppm -5% of reading	10 min	+70 ppm +5% of reading	%
		-	D _{A10}	-100 ppm - 10% of reading	3 min	+100 ppm +10% of reading	
Time	Response	-	T _{Res}	2min for 90% for diffusion sampling method			
	Warm-up	-	T _{WU}	1	3	-	min
	Life-time	-	T _{LT}		10		Years
Power	Input	-	V _{IN}	3.2	5	5.1	V
	Current Consumption	-	P _A	-	0.11	0.12	А
	Warm-up consumption	-	P _w	0.35	0.55	1	W
Output	Interface connections	-	Oc	UART, I2C			
	I2C-ppm	-	I2C_ppm		400~6,200		ppm
	UART-ppm	-	UART_ppm	400~6,200			ppm
	State	-	Stat	0: Normal, 1:Warm-up			
	Error	_	Error	0:Normal, 1:Error			
	Sampling interval	-	T _{SPL}		1		Hz
	Connector	-	CNT	2.54 pitch hole, not specified connector It depends on customer's requirements			
Ambient	Operating Temp	-	OT	-20	25	60	°C
	Operating Humidity	No condensing @25℃	O _H	0	-	95	%
	Storage Temp	-	ST	-40	25	105	°C
	Storage Storage Humidity	Pack in moisture proof bag	S _H	5	-	90	%
Ca	libration	-	CAL	Not requi	ired. and Self moc	le is ready	_

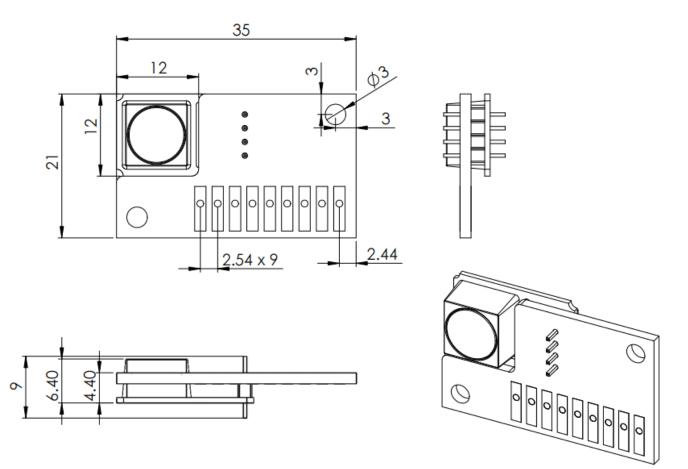
Note

- 1) In normal IAQ applications (Air Cleaner, Indoor IAQ monitor), accuracy is defined after minimum 4 days with continuous operating.
- 2) The sensor is temp-compensation device. With rapid temperature changing, sensor don't show stable output.

Mar. 2019



Module Overview



Theory of operation

Introduction

The CO_2 Sensor module is a gas sensor system that has been optimized for carbon dioxide. It is highly sensitive system including gas sensor and self-calibration. CO_2 sensor is operated by following 3 steps.

- 1. Warm-up
- 2. Normal operating
- 3. Calibration

Warm-up

Electrochemical CO_2 sensor is consisted with micro heater and sensing material. The sensing material should be heated for 1~15 minutes to measure specific CO_2 level. About 15 minutes later, the module shows stable and correct value of CO_2 concentration.

The module consumes about 0.5 W while warm-up. And after warming-up, it reduced to about 0.1W.

Normal operating

In continuous operation, CO_2 sensor module shows stable and linear signal by CO_2 concentration. If the module is turned off, warm-up is required again to measure CO_2 concentration after turning on.

Mar. 2019

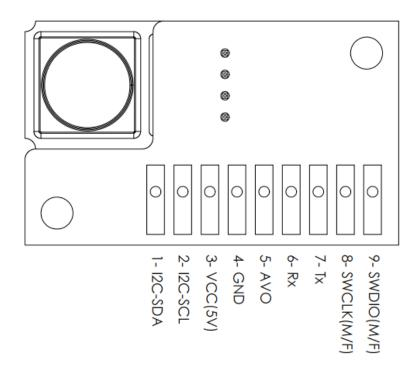
Calibration

After applying power to the module, the measurement value may be deviated in 2 days. The deviation is related with installation environment. However, if the module is operated continuously over 2 days, the module learns about the installation environment and shows higher accuracy than specification sheet value by self-calibration logic.

Terminal descriptions

Connector is not specified. It will be discussed between customer and EXSEN. Basically, connector is not attached.

Pin No.	Symbol	Description			
1	SCL	Digital input, Serial clock for I2C communication			
2	SDA	Digital bidirectional, Serial Address and Data			
3	VCC Supply, 3.2~5.1V				
4	GND	Ground			
5	NC	NC			
6	Rx	UART Rx			
7	Тх	UART Tx			
8	Manufacturer	SWCLK			
9	Manufacturer	SWDIO			



Mar. 2019

EXSEN EXSEN Inc.

I2C

output range: 400 ppm ~ 6200 ppm (Device Address: 0x23) SCL Frequency: 200kHz

* Master, Slave

S Address(W) A Command A S	Address(R) A	DATA1 A Data n	NA P
----------------------------	--------------	----------------	------

General-purpose registers

Address	Data Bit	Default Value	Access	Name	Description
0xA1	[2:0]	-	RO	ACON	CO2 data (ppm)
	[3]	-	RO	STAT	0:Normal
					1:Warm up
	[4]	-	RO	ERROR	0:Normal
					1:Warm up
0xA2	[2:0]	-	RO	ACON	CO2 data (ppm)
0xA5	[0]	-	RO	STAT	0:Normal
					1:Warm up
	[1]	-	RO	ERROR	0:Normal
					1:Warm up
0x90	[0]	0	R/W	CALI	0:Auto CAL mode
					1:Manual CAL mode
					10: Manual CAL Action
					Manual CAL Sequence
					(1)Manual CAL mode> (2)Manual CAL
					Action> (3) Auto CAL mode

Arduino I2C Sample code: Contact EXSEN (ykkim@exsen.co.kr)

UART

Baud rate: 9600

data expression: # 5000 Nr Nr

	#	Space	CO2 Concentration	Space	Warm up Status Space		Sensor Status
			(ppm)				
Data type	#		####		Wu/Nr		Er/Nr
Description	Start		Four digit		Wu: Warm up		Er: sensor is not
					Nr: Stable		working properly.
							Nr: normal status

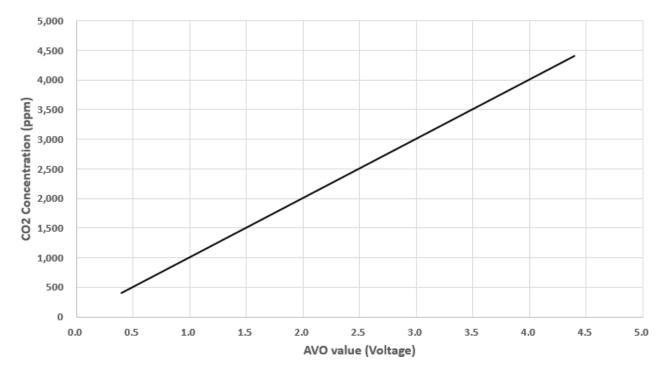
Arduino UART Sample code: Contact EXSEN (ykkim@exsen.co.kr)

Mar. 2019



AVO

Output range: 400 ppm ~ 4400 ppm



Voltage	ppm	Voltage	ppm	Voltage	ppm	Voltage	ppm
0.4	400	1.4	1,400	2.4	2,400	3.4	3,400
0.5	500	1.5	1,500	2.5	2,500	3.5	3,500
0.6	600	1.6	1,600	2.6	2,600	3.6	3,600
0.7	700	1.7	1,700	2.7	2,700	3.7	3,700
0.8	800	1.8	1,800	2.8	2,800	3.8	3,800
0.9	900	1.9	1,900	2.9	2,900	3.9	3,900
1.0	1,000	2.0	2,000	3.0	3,000	4.0	4,000
1.1	1,100	2.1	2,100	3.1	3,100	4.1	4,100
1.2	1,200	2.2	2,200	3.2	3,200	4.2	4,200
1.3	1,300	2.3	2,300	3.3	3,300	4.3	4,300
1.4	1,400	2.4	2,400	3.4	3,400	4.4	4,400
1.5	1,500	2.5	2,500	3.5	3,500		
1.6	1,600	2.6	2,600	3.6	3,600		
1.7	1,700	2.7	2,700	3.7	3,700		

$CO_2 = AVO \times 1000$

Mar. 2019

EXSEN EXSEN Inc.

Revision history

Rev No.	Date	Page	Details
R01	Mar 2019	ALL	Initiate EX-14, CO ₂ sensor module specification

The EX-14 module can be changed without notice. Before designing the structure of system, please contact EXSEN. The module dimension and electrical, general specification could be changed. (Contact info: ykkim@exsen.co.kr)

Notice

EXSEN Inc. (EXSEN) reserves the right to make changes to the products contained in this document to improve performance or for any other purpose, or to discontinue them without notice. Customers are advised to contact EXSEN to obtain the latest product information before placing orders or designing EXSEN products into systems.

EXSEN assumes no responsibility for the use of any products or circuits described in this document or customer product design, conveys no license, either expressed or implied, under any patent or other right, and makes no representation that the circuits are free of patent infringement. EXSEN further makes no claim as to the suitability of its products for any particular purpose, nor does EXSEN assume any liability arising out of the use of any product or circuit, and specifically disclaims any and all liability, including without limitation consequential or incidental damages.

EXSEN, the EXSEN logo are registered trademarks of EXSEN.